



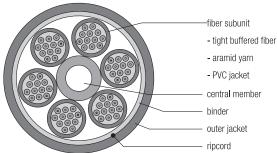
Indoor/Outdoor Multi-unit Riser Tight Buffered Cable

AFL now offers high fiber count Indoor/Outdoor Riser Cables. Waterblocked 12-fiber sub-units are helically stranded to provide sub-unitized cables ranging from 24 to 72 fiber counts. These cables are OFNR listed for indoor applications. Both the sub-unit jackets and outer sheath contain a UV stabilizer and anti-fungus protection for use in outdoor applications. Sub-units contain a water-swellable aramid and 12 tight buffered fibers.

Features

- Sub-units are water blocked and meet water penetration requirements of GR-20-CORE (this helps ensure that any damage to cable is restricted to a repairable length of several meters)
- Outer jacket is moisture-resistant, fungus-resistent and UV resistant for outdoor use
- With a Riser rating, this cable can be used in all environments: Riser, general inside plant and outside plant
- Sub-units are tested to meet or exceed EIA/TIA 568-A / GR-409-CORE and ICEA-S-104-696
- Compliant to Directive 2002/95/EC (RoHS)
- MSHA approved for mining applications

Cable Components



Fiber Specifications

CORE SIZE/ FIBER TYPE	ISO/	MAXIMUM ATTENUATION (DB/KM)		OVERFILL LAUNCH MIN. BANDWIDTH (MHZ•KM)		EMB _C (MHZ•KM)	GIGABIT ETHERNET MIN. LINK DISTANCE (METERS)		10 GIGABIT ETHERNET MIN. LINK DISTANCE (METERS)		
	IEC	850 NM	1300 NM	1550 NM	850 NM	1300 NM		850 NM	1300 NM	850 NM	1300 NM
(6) 62.5 Giga-Link™ 300	OM1	3.5	1.2	N/A	200	600	N/A	300	550	32	_
(5) 50 Giga-Link™ 600	OM2	3.5	1.5	N/A	500	500	N/A	600	600	82	_
(A) 50 Laser-Link 150	OM2	3.0	1.2	N/A	700	500	950	800	550	150	_
(L) 50 Laser-Link 300	OM3	3.0	1.2	N/A	1500	500	2000	1000	550	300	_
(C) 50 Laser-Link 550	OM4	3.0	1.2	N/A	3500	550	4700	1040	550	550	_
(K) AFL G.657.A1 Single-mode	OS2	N/A	0.5	0.5	N/A	N/A	N/A	N/A	5000	N/A	10,000
(9) SM	OS2	N/A	0.5	0.5	N/A	N/A	N/A	N/A	5,000	N/A	10,000

Temperature Specifications

TEMPERATURE RANGE							
INSTALLATION	-20°C to +75°C						
OPERATING	-40°C to +75°C						
STORAGE	-40°C to +75°C						







Indoor/Outdoor Multi-unit Riser Tight Buffered Cable

Mechanical Data

AFL NO.			NOMINAL	NOMINAL		ON	BENDING RADIUS		
			DIAMETER	WEIGHT	LBS (N)	INCHES (CM)		
CABLE TYPE	RISER	FIBER COUNT	INCHES (MM)	LBS/1000 FT (KG/KM)	INSTALLATION	LONG TERM	INSTALLATION	LONG TERM	
Indoor/Outdoor Tight Buffered Cable	KR024 ★ 601##1	24	0.67 (16.9)	169 (252)	300 (1320)	90 (396)	10.0 (25.3)	6.7 (16.9)	
	KR036 ★ 601##1	36	0.67 (16.9)	178 (265)	300 (1320)	90 (396)	10.0 (25.3)	6.7 (16.9)	
	KR048 ★ 601##1	48	0.67 (16.9)	187 (278)	300 (1320)	90 (396)	10.0 (25.3)	6.7 (16.9)	
	KR060 ★ 601##1	60	0.76 (19.2)	197 (293)	300 (1320)	90 (396)	11.3 (28.8)	7.6 (19.2)	
	KR072 ★ 601##1	72	0.81 (20.7)	233 (346)	300 (1320)	90 (396)	12.2 (31.0)	8.1 (20.7)	

[★] Fiber Types — Replace asterisk (★) in AFL number with number in the Fiber Specifications table on previous page.

Cable Jacket Color Options

1 - Blue	8 - Black				
	9 - Yellow				
2 - Orange	9 - Yellow				
3 - Green	A - Violet				
4 - Brown	B - Rose				
5 - Slate	C - Aqua				
6 - White	K - Erika Violet (RAL 4003)				
7 - Red					

Cable Length - Reel Size

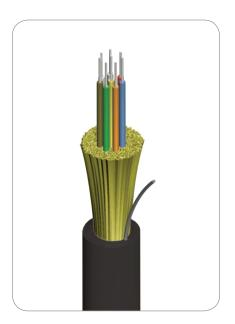
ITEM	REEL F	REEL G		
Reel Height (inches)	42	60		
Reel Outside Width (inches)	36	36		
Drum Diameter (inches)	23	30		
Reel Weight (lbs)	148	287		
CAPACITY: METERS (FEET)				
18 Fibers	2,300 (7,546)	2,500 / (8,200)		
24 Fibers	2,300 (7,546)	2,500 / (8,200)		
36 Fibers	1,600 (5,250)	2,500 / (8,200)		
48 Fibers	1,500 (4,921)	_		
60 Fibers	1,250 (4,100)	1,500 / (4,921)		
72 Fibers	1,000 (3,280)	1,500 / (4,921)		





[#] Outer Jacket Color – Replace hashtag (#) in AFL number with number in the Cable Jacket Color table below.





Applications

- ICEA S-104-696
- Telcordia GR-409-Core Issue II Weatherized Cable
- EIA/TIA 568
- RoHS/REACH Compliant

Indoor/Outdoor Plenum Distribution Cable

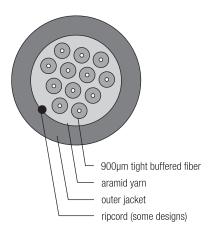
Indoor/Outdoor Plenum Distribution cables are specified for campus network cabling between buildings where interbuilding lengths are short enough that the installer can recognize savings from the lower costs of terminating tight buffered cables.

For indoor applications the cable is OFNP listed. For outdoor applications the cable is manufactured with an outer jacket that incorporates a UV stabilizer for protection against exposure to the sun plus an anti-fungus protection for use in underground applications.

Features

- Cables are water blocked and exceed water penetration requirements of ICEA S-104-696 and GR-20-CORE (this helps ensure that any damage to the cable and subsequent water ingress is restricted to a repairable length of several meters and minimizes overall replacement cost)
- Outer jacket is moisture-resistant, fungus-resistant and UV resistant suitable for outdoor use
- With an overall OFNP (Plenum) rating, this cable is suitable for installations in most spaces requiring UL flame ratings: Plenum, Riser, General Purpose and outside plant

Cable Components



Fiber Specifications

CORE SIZE/ FIBER TYPE	ISO/	MAXIMUM AT (DB/k		TTENUATION		OVERFILL LAUNCH MIN. BANDWIDTH (MHZ•KM)		GIGABIT ETHERNET MIN. LINK DISTANCE (METERS)		10 GIGABIT ETHERNET MIN. LINK DISTANCE (METERS)	
	IEC	850 NM	1300 NM	1550 NM	850 NM	1300 NM		850 NM	1300 NM	850 NM	1300 NM
(6) 62.5 Giga-Link™ 300	OM1	3.5	1.2	N/A	200	600	N/A	300	550	32	_
(5) 50 Giga-Link™ 600	OM2	3.5	1.5	N/A	500	500	N/A	600	600	82	_
(A) 50 Laser-Link 150	OM2	3.0	1.2	N/A	700	500	950	800	550	150	_
(L) 50 Laser-Link 300	OM3	3.0	1.2	N/A	1500	500	2000	1000	550	300	_
(C) 50 Laser-Link 550	OM4	3.0	1.2	N/A	3500	550	4700	1040	550	550	_
(K) AFL G.657.A1 Single-mode	OS2	N/A	0.5	0.5	N/A	N/A	N/A	N/A	5000	N/A	10,000
(9) SM	OS2	N/A	0.5	0.5	N/A	N/A	N/A	N/A	5,000	N/A	10,000

Temperature Specifications

TEMPERATURE RANGE						
INSTALLATION	-10°C to +70°C					
OPERATING	-40°C to +70°C					
STORAGE	-40°C to +70°C					

